

Annales Universitatis Paedagogicae Cracoviensis Studia Naturae, 4: 119–131, 2019, ISSN 2543-8832 DOI: 10.24917/25438832.4.7

Peiman Zandi^{1*}, Katarzyna Możdżeń², Beata Barabasz-Krasny², Yaosheng Wang¹

¹Institute of Environment and Sustainable Development in Agriculture, Chinese Academy of Agricultural Science, Beijing 100081, P. R. China; *z_rice_b@yahoo.com ²Institute of Biology, Pedagogical University of Krakow, Podchorążych 2 St., 30-084 Kraków, Poland

The role of magnesium salts in germination and growth of *Cucumis sativus* L.

Introduction

Fertilisation is an agro-technical treatment that affects both productivity and quality of crop plant. Its purpose is to improve and maintain soil fertility, as well as minimise environmental burden. In recent years, sulphur is one of the necessary macronutrient fertilisers, the deficiency of which is constantly growing (Scherer, 2001; Morris, 2007; Soleymani et al., 2010; Hussain et al., 2011).

Sulphur is commonly found in nature and it is an essential component in the physiological processes of living organisms. It is most often supplied to plants in the form of SO₄²⁻ and incorporated by biosynthesis into organic compounds. Among the sulphur organic compounds, cysteine, methionine, cystine dipeptide, glutathione, sulpholipids, biotin, and glucosinolates dominate. This element plays an important physiological role, protects the plant against diseases and pests. Sulphur cannot be replaced by other elements in oxidoreductive systems that control photosynthesis, chlorophyll synthesis and reduction of nitrates (V) to ammonia. Its deficiency weakens the vigour of plants, resistance to stress and reduces yields (Boreczek, 2000). It is necessary in the initial stages of plant growth, just as nitrogen and phosphorus are (Marska, Wróbel, 2000; Gaj, Klikocka, 2011).

Another important element for plants is carbonate ions. They have a significant impact on soil pH, which is one of the most important indicators of soil suitability for optimal cultivation and fertilisation (Hell, Rennenberg, 1998; Tao et al., 2019). The pH of soil plays an important role in the processes of mobilisation or immobilisation of trace elements in contaminated soils.

Cucumber (*Cucumis sativus* L.) belongs to Cucurbitaceae family. It is creeping vine, probably arises from the wild species *C. hardwickii* (Royle) Alef. (syn. *C. sativus* var. *hardwickii* (Royle) Gabaev), which grows in the Himalayas. In India it was cul-

tivated around 3.000 years ago and was later widely spread. Currently, it is known in all climatic zones, and its berry fruit (lat. *bacca*) is widely used in the cuisine of many countries (Vaughan, Geissler, 2001). Raw fruits are rich in antioxidants, cucurbitacin, and also contain about 97% water and help cleanse the body of toxins (Pudelski, 1971; *Chief Inspector of Protection ...*, 2014).

In many countries, the fertilisation does not give good production results, because the ingredients necessary for plants are found in soils in insufficient amounts. As a result, this leads to reduced plant productivity and reduced crop quality. Knowledge of the nutritional needs of plants allows the rational use of fertilisers in various technologies of their production (Wójcik, 2014). The implementation of new measures, treatments and technologies requires numerous and multi-faceted studies (Pruszyński, 2009). The aim of this study was to determine the effect of magnesium sulphate and carbonate on (1) germination capacity, (2) growth of plants and (3) fresh and dry mass parameters of cucumber (*C. sativus*).

Material and methods

Plant material and medium modification

Cucumis sativus seeds from POLAN company were used in the experiment. Kottke et al. (1987) medium and their modifications were used for the experiments: [1] – pH 5.4, [2] with the addition of $MgSO_4 \times 7H_2O - pH 4.8$, [3] with the addition of $MgCO_3 \times 3H_2O - pH 6.5$. The control was performed on distilled water [4].

Germination

The cleaned seeds, in a 1% solution of acetone and washed with running and distilled water, were put 25 pieces with tweezers on sterile Petri dishes with a triple layer of filter paper moistened with a suitable type of medium and distilled water (control). The Petri dishes with seed were placed in the dark, at room temperature. Every 24 hours the number of germinated seeds was checked. Germinated seeds were considered to be those with sprouts equal to at least 2 mm. After 7 days, germination capacity of cucumber seeds were measured by germination indexes according to Islam and Kato-Noguchi (2014): germination energy (GE), germination as a percentage of control (G%), speed emergence (SE), mean germination time (MGT) were measured.

Growth of plants

After 3 days, germinated seeds were rinsed with distilled water and planted into pots with sand (10 plants for each series). Plants were grown in a growth chamber (Angelantoni Industrie, Italy) in a 12 / 12h photoperiod, at 25°C / 20°C (day / night) and relative humidity RH% 70–90%.

Biometric analysis

After 27 days, the length of underground and aboveground organs of cucumber plants was analysed. An inhibition percentage of growth (IP) index for root, hypocotyl, stalk, petioles was measured according to method used by Islam and Kato-Noguchi (2012).

Fresh, dry mass and turgor water content

Fresh mass of organ plants (root, hypocotyl, stalk, petiole, cotyledons, first leaves, second leaves) were measured on scale (Radwag WPS 120, Poland). Turgor water content (TWC) according to (Mullan, Pietragalla, 2012) was checked. Dry mass after 48 h of drying plant material in dryer (Wamed SUP 100, Poland) at temperature 105°C was measured.

Detailed analyses concerned the assessment of the effect of nutrients on germination, growth on the length, weight increase and water content of cucumber specimens: grown from seeds germinated in distilled water, and watered of the media during growth [I] and specimens grown from seeds germinated on media and also in the growth stage watered with media [II].

Statistical analysis

The germination experiment was carried out in two series by 25 seeds on Petri dishes for each Kottke medium modification and distilled water. In growth stage in two repetition,10 plants for each treatment of medium were measured. The results were analysed by the ANOVA / MANOVA parametric test using the post hoc Duncan test p < 0.05.

Results

Germination indexes

Germination energy (GE) for cucumber seeds watered with distilled water and Kottke medium reached similar values. The lowest germination capacity was found for seeds watered with the Kottke medium with the addition of magnesium carbonate (Fig. 1).

Analysis of *Cucumis sativus* seed germination based on germination index expressed as percentage of control showed that the most seeds germinated on Kottke medium, and the lowest on Petri dishes with MgCO₃ medium (Fig. 2).

The speed emergence (SE) of *C. sativus* seeds, in the first 3 days of germination, was from 80 to 90%. In the following days it was close to or equal to 100%. Compared to the control, for cucumber seeds watered Kottke medium, the highest values of this parameter were observed. For seeds treatment Kottke medium with carbon oxide, the lowest values of SE was revealed (Fig. 3).

Biometric analysis

The cucumber root growth was stimulated, regardless of the type of Kottke mediums and the time of their application (Tab. 1).

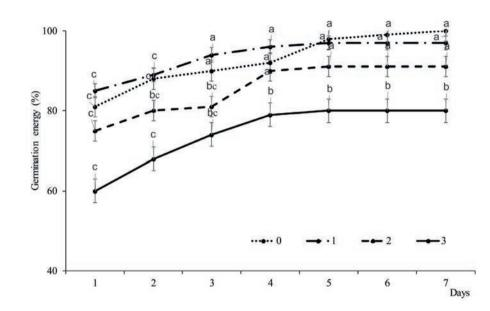


Fig. 1. Germination energy(GE) of *Cucumis sativus* L. seeds on: 0 – distilled water, 1 – Kottke medium, 2 – Kottke medium + MgSO₄×7H₂O, 3 – Kottke medium + MgCO₃×3H₂O; values marked letter (a, b, c) differ significantly according to Duncan test at p < 0.05

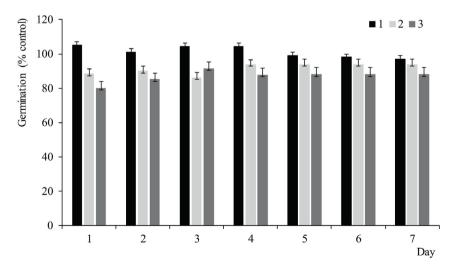


Fig. 2.Germination (% of control) of *Cucumis sativus* L. seeds watered with 1 – Kottke medium, 2 – Kottke medium + $MgSO_4 \times 7H_2O$, 3 – Kottke medium + $MgCO_3 \times 3H_2O$

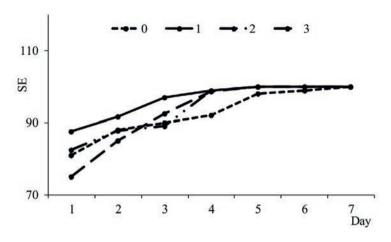


Fig. 3. Speed of emergence (SE) of *Cucumis sativus* L. seeds watered with 0 – distilled water, 1 – Kottke medium, 2 – Kottke medium + MgSO₄×7H₂O, 3 – Kottke medium + MgCO₃×3H₂O

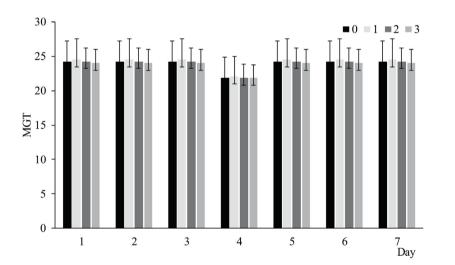


Fig. 4. Mean germination time (MGT) of *Cucumis sativus* L. seeds watered with 0 – distilled water, 1 – Kottke medium, 2 – Kottke medium + MgSO₄×7H₂O, 3 – Kottke medium + MgCO₃×3H₂O

MGT (mean germination time) reached very similar values regardless of the medium used. Compared to the control, the highest MGT values were found for seeds watered with Kottke medium, and the lowest for those treated with medium with $MgCO_3$ (Fig. 4).

Organ	0	Medium							
		0			1	2	2		
		1	2	3		L	3		
root	13.3 b	15.0 a	14.6 a	16.0 a	15.0 a	15.0 a	16.0 a		
hypocotyl	3.7 a	3.6 a	3.0 a	3.4 a	3.7 a	2.3 b	2.7 b		
stalk	1.6 b	1.8 ab	1.9 a	1.9 a	1.9 a	2.0 a	2.1 a		
petiole	0.6 b	1.3 a	1.2 a	1.2 a	1.4 a	1.2 a	1.0 a		

Tab. 1. Length of *Cucumis sativus* L. organs watered with 0 – distilled water, 1 – Kottke medium, 2 – Kottke medium + $MgSO_4 \times 7H_2O$, 3 – Kottke medium + $MgCO_3 \times 3H_2O$ in germination and growth stages

values marked letter (a, b, c) in rows differ significantly according to Duncan test at p < 0.05

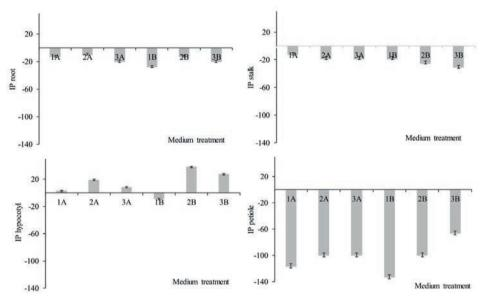


Fig. 5. Inhibition percentage (IP) as control % of roots, hypocotyls, stalk and petioles of *Cucumis sativus* L. plants growth (A) watered in germination stage 0 – distilled water and growth stage 1 – Kottke medium, 2 – Kottke medium + MgSO₄×7H₂O, 3 – Kottke medium + MgCO₃×3H₂O and (B) watered in germination and growth stages 1 – Kottke medium, 2 – Kottke medium + MgCO₃×3H₂O, 3 – Kottke medium + MgCO₃×3H₂

The length of *C. sativus* hypocotyls was clearly inhibited by Kottke medium supplemented with magnesium sulphates and carbonates, which were used to water the plants during both germination and growth. For the stalk, the stimulating effect of each modification of the medium on cucumber growth was demonstrated. Compared to the control, the length of petioles during used the modification of the Kottke mediums was increased by half (Tab. 1).

Analysis of the IP root index showed the stimulating effect of all the media used on the growth of this organ. The highest IP root values of cucumber for plants watered with mediums, both during germination and growth stages were found. In the case of the IP hypocotyl index, the growth of this organ, in virtually all cases, was inhibited. Only, for hypocotyls of plants watered with Kottke medium during the germination and growth stages inhibiting stimulation of growth was found. For IP stalk index, the lowest values for plants grown from seeds watered with Kottke medium were found. The highest growth of cucumber stalks for plants watered with medium modifications during the germination and growth stages was noted. IP petiole index values were stimulated in each sample tested. Mediums caused 100% or even higher increase in *C. sativus* petioles (Fig. 5).

Compared to the control, the fresh mass of cucumber root was higher in each of the samples studied. For plants watered with Kottke medium both in the germina-

		Medium							
Organ	0	0			1		2		
		1	2	3	1	2	3		
			Fresh mass	[g]					
root	0.505 c	1.039 a	0.938 a	1.063 a	1.104 a	0.854 ab	0.852 ab		
hypocotyl	0.117 ab	0.168 a	0.138 a	0.171 a	0.181 a	0.110 ab	0.090 c		
stalk	0.032 b	0.063 a	0.067 a	0.067 a	0.069 a	0.072 a	0.068 a		
petiole	0.018 c	0.034 a	0.029 a	0.026 a	0.029 a	0.032 a	0.025 ab		
cotyledons	0.274 b	0.352 a	0.316 a	0.0319 a	0.333 a	0.344 a	0.311 a		
1-st leaves	0.111 c	0.239 a	0.191 ab	0.178 ab	0.183 ab	0.201 a	0.179 ab		
2-nd leaves	0.042 c	0.191 a	0.166 ab	0.181 a	0.177 a	0.203 a	0.156 ab		
			Dry mass	g]					
root	0.052 c	0.064 ab	0.077 ab	0.072 ab	0.092 a	0.081 ab	0.092 a		
hypocotyl	0.007 b	0.010 a	0.009 a	0.010 a	0.010 a	0.006 b	0.006 b		
stalk	0.003 b	0.005 a	0.006 a	0.005 a	0.004 a	0.004 a	0.005 a		
petiole	0.001 a	0.002 a	0.002 a	0.002 a	0.002 a	0.002 a	0.002 a		
cotyledons	0.024 b	0.030 a	0.027 a	0.038 a	0.035 a	0.019 c	0.021 b		
1-st leaves	0.016 b	0.028 a	0.030 a	0.032 a	0.032 a	0.018 b	0.021 ab		
2-nd leaves	0.005 c	0.019 a	0.015 a	0.020 a	0.014 ab	0.020 a	0.016 ab		
		Turg	or water cor	ntent [%]					
root	89.70	93.84	91.79	93.23	91.67	90.52	89.20		
hypocotyl	94.02	94.05	93.48	94.15	94.48	94.55	93.33		
stalk	90.63	92.06	91.04	92.54	94.20	94.44	92.65		
petiole	94.44	94.12	93.10	92.31	93.10	93.75	92.00		
cotyledons	91.24	91.48	91.46	88.09	89.49	94.48	93.25		
1-st leaves	85.59	88.28	84.29	82.02	82.51	91.04	88.27		
2-nd leaves	88.10	90.05	90.96	88.95	92.09	90.15	89.74		

Tab. 2. Fresh and dry mass and turgor water content of *Cucumis sativus* L. organs watered with 0 – distilled water, 1 – Kottke medium, 2 – Kottke medium + MgSO₄×7H₂O, 3 – Kottke medium + MgCO₃×3H₂O

values marked letter (a, b, c) in rows differ significantly according to Duncan test at p < 0.05

eiman Zandi, Katarzyna Możdżeń, Beata Barabasz-Krasny, Yaosheng Wang

tion and growth stage and only during growth, the highest increase in the value of this parameter was demonstrated. Also, the medium with the addition of MgCO₃ increased the fresh mass of root, by half, in plants watered during growth stage. In other modifications, it was also showed a positive effect of the mediums on the growth of fresh mass of root. In the case of fresh mass of hypocotyls, a positive effect of medium was demonstrated, only Kottke medium with MgCO₃ caused a statistically significant decrease in the value of this parameter. The fresh mass values of stalk and petioles increased by half, in each of the measured samples, compared to the control. For the fresh mass of cotyledons, the positive effect of the medium used was also demonstrated. In all modification of Kottke medium, a significant increase in fresh mass of first and second leaves was observed (Tab. 2).

The values of dry mass of roots and all aboveground organs of cucumber plants were significantly higher under the influence of applied modifications of Kottke media, compared to the value of control masses. Turgor water content parameter, in the studied *C. sativus* plant organs, was similar and close to the control values. Generally, Kottke's medium and its modifications increased the water content of the cucumber's organs (Tab. 2).

Discussion

Crop plants need different mineral substances for proper growth and development. From an agricultural point of view, the most important role is played by available forms of elements, which are determined by many factors (Domska et al., 1998; Kaniuczak, 1999). Currently, the natural soil richness in nutrients does not fully meet their nutritional needs. One of the main reasons for the reduction of soil organic mass is the intensification of agricultural production, including the introduction of simplified crop rotation with a predominance of cereal monocultures. Unquestionable factors for increasing agricultural production are balanced organic and mineral fertilisation, correct crop rotation, plow tillage and pro-ecological activities, which, when used properly, have a positive effect on plant growth and development (Tujak, 2006; Jadczyszyn et al., 2010; Jaskulski et al., 2012).

Magnesium is one of the many substances that condition the proper course of life processes of living organisms. Conducted experiment showed that the presence of magnesium carbonates and sulphates slightly inhibited the germination indexes of cucumber seeds compared to the control. The values of the determined germination indexes showed that the most inhibitory effect on germination capacity had Kottke medium with $MgCO_3 \times 3H_2O$ (Fig. 1–4). The reaction to the acid reaction of the soil is not the same. It depends on the plant species, its variety and other soil properties. The formation of soil pH values is mainly related to their mineralogical composition,

changes and content of organic mass, as well as climatic conditions. Acid cations have a toxic effect on crops, which is revealed in a reduction in the growth and size of the root system.

At the same time, in the soil intensive processes of retarding absorbable phosphorus compounds and reducing the content of basic cations occur. Magnesium uptake by plants occurs in the form of Mg^{2+} ions. To a large extent it depends on the pH of soils, as well as the competitive action of H^+ , K^+ , NH_4^+ and Ca^{2+} cations. Their high mobility can contribute to the displacement of magnesium from the soil sorption complex, and thus disrupt the proper functioning of plants (Kabata-Pendias, 1999).

Biometric root analysis showed the stimulating effect of the nutrients regardless of the time of watering. Compared to the control, the increase in hypocotyl length was inhibited in the presence of magnesium ions and sulphates (Fig. 5, Tab. 1). The highest growth of stems was observed in plants watered with nutrients supplemented with magnesium salts throughout the experiment. The petiole growth in length was stimulated by all modifications of Kottke media.

Fresh mass values, regardless of the type of medium and the time of its use, were higher in relation to the mass values from the control sample (Tab. 2). Only the fresh mass of hypocotyls watered throughout the experiment with magnesium salts was lower compared to the control. An increase in the dry mass value was demonstrated for all cucumber organs analysed. The percentage of water content was the lowest for the roots and first leaves compared to the control.

The positive effect of magnesium sulphate is most likely due to the presence of sulphur. This chemical element maintains normal physiological parameters that directly affect plant growth and development (Dobermann et al., 1998; Thomas et al., 2003; Hitsuda et al., 2005). The compounds of this element play key roles in many cellular processes (Dubuis et al., 2005). Sulphur is involved in the formation of proteins, carbohydrates, fats, in photosynthesis and in the synthesis of chlorophyll and lignin (Hell, Rennenberg, 1998). The positive effect of magnesium carbonate on plants can be due to the optimal pH of the soil, in which magnesium was easily absorbed. Slightly acidic soils have the best magnesium content. The content of available forms of magnesium decreases on very acidic and alkaline soils (Tao et al., 2019).

Stress conditions induce various biochemical processes in plant cells, as a result of which the metabolic and transport processes change (Konieczna et al., 2018a–b). They lead to a loss of cellular homeostasis, and even to the death of plants (Szatanik-Kloc et al., 2007; Pająk, Durak, 2018). As part of broadly understood 'sustainable agriculture' one should strive to comply with the principles of good practice, which includes, among others, limiting the use of synthetic pesticides and the production of healthy and good quality food. (1) Germination indexes of cucumber seeds watered with Kottke medium and its modification reached similar values, compared to the control group (distilled water). For seeds watered with the Kottke medium with the addition of magnesium carbonate the lowest germination capacity was observed.

(2) Kottke mediums and its modifications had positive effect on growth of cucumber plants, regardless the stages which they were used. Only Kottke medium modifications used in both stages had negative effect on the growth of cucumber hypocotyls.

(3) The values of fresh and dry mass and water content increased in plants watered with Kottke mediums and its modifications, compared to the control.

Conflict of interest

The authors declare no conflict of interest related to this article.

References

- Boreczek, B. (2000). Czy istnieje problem niedoborów siarki w żywieniu roślin? *Biuletyn Informacyjny Instytutu Upraw i Nawożenia Gleboznastwa*, (1/2), 25–28. [In Polish]
- Chief Inspector of Plant Protection and Seed (Główny Inspektor Ochrony Roślin i Nasiennictwa) (2014). Metodyka integrowanej produkcji ogórka gruntowego. https://piorin.gov.pl>gfx>[In Polish]
- Dobermann, A., Cassman, K.G., Mamaril, C.P., Sheehya, J.E. (1998). Management of phosphorus, potassium, and sulfur in intensive, irrigated lowland rice. *Field Crops Research*, 56(1–2), 113–138. DOI: 10.1016/S0378-4290(97)00124-X
- Domska, D., Bobrzecka, D., Wojtkowiak, K. (1998). Zmiany w zawartości wybranych składników pokarmowych w glebach w zależności od ich odczynu. Zeszyty Problemowe Postępów Nauk Rolniczych, 456, 525–529. [In Polish]
- Dubuis, P.H., Marazzi, C., Städler, E., Mauch, F. (2005). Sulphur deficiency causes a reduction in antimicrobial potential and leads to increased disease susceptibility of oilseed rape. *Journal of Phytopathology*, *153*, 27–36. DOI: 10.1111/j.1439-0434.2004.00923.x
- Gaj, R., Klikocka, H. (2011). Wielofunkcyjne działanie siarki w roślinie od żywienia do ochrony. Progress in Plant Protection, 51(1), 33–44. [In Polish]
- Hell, R., Rennenberg, H. (1998). Nutrients in Ecosystems. In: E. Schnug (ed.), *Sulphur in agroecosystems*. Dordrecht: Springer.
- Hitsuda, K., Tamada, M., Klepker, D. (2005). Sulfur requirement of eight crops at early stages of growth. *Agronomy Journal*, *97*, 155–159.
- Hussain, K., Islam, M., Siddique, M.T., Hayat, R., Mohsan, S. (2011). Soybean growth and nitrogen fixation as affected by sulfur fertilization and inoculation under rainfed conditions in Pakistan. *International Journal of Agricultura Land Biology*, 13, 951–955.
- Islam, A.K.M.M., Kato-Noguchi, H. (2012). Allelopathic potentiality of medicinal plant *Leucas aspera*. *International Journal of Agricultural Sustainability*, 4–7.
- Islam, A.K.M.M., Kato-Noguchi, H. (2014). Phytotoxic activity of Ocimum tenuiflorum extracts on germination and seedling growth of different plant species. The Scientific World Journal, ID 676242. DOI: 10.1155/2014/676242

- Jadczyszyn, T., Kowalczyk, J., Lipiński, W. (2010). Zalecenia nawozowe dla roślin uprawy polowej i trwałych użytków zielonych. Puławy: IUNG-PIB. [In Polish]
- Jaskulski, D., Kotwica, K., Jaskulska, I., Piekarczyk, M., Osiński, G., Pochylski, B. (2012). Elementy współczesnych systemów uprawy roli i roślin – skutki produkcyjne oraz środowiskowe. Fragmenta Agronomica, 29(3), 61–70. [In Polish]
- Kabata-Pendias, A., Pendias, H. (1999). Biogeochemia pierwiastków śladowych. Warszawa: PWN. [In Polish]
- Kaniuczak, J. (1999). Zawartość niektórych form magnezu w glebie płowej wytworzonej z lessu w zależności od wapnowania i nawożenia mineralnego. Zeszyty Problemowe Postępów Nauk Rolniczych, 467, 307–316. [In Polish]
- Konieczna, I., Rut, G., Kliszcz, A. (2018a). Effect of copper and vanadium salts on morphology of carrot (*Daucus carota* L. subsp. sativus (Hoffm.) Schübl. & G. Martens) and wheat (*Triticum aestivum* L.) plants. Annales Universitatis Paedagogicae Cracoviensis Studia Naturae, 3, 55–69. DOI: 10.24917/25438832.3.4
- Konieczna, I., Rut, G., Kliszcz, A. (2018b). Photosynthetic activity of *Daucus carota* L. subsp. sativus (Hoffm.) Schübl. & G. Martens and *Triticum aestivum* L. in the presence of copper and vanadium salts. Annales Universitatis Paedagogicae Cracoviensis Studia Naturae, 3, 70–79. DOI: 10.24917/25438832.3.5
- Kottke, J., Guttenberger, M., Hampp, R., Oberwinkler, F. (1987). An in vitro method establishing mycorrhizae on coniferous tree seedlings. *Trees*, 1, 191–194. DOI: 10.1007/BF00193562
- Marska, E., Wróbel, J. (2000). Znaczenie siarki dla roślin uprawnych. Folia Universitatis Agriculturae Stetinensis, 81, 69–76. [In Polish]
- Morris, R.J. (2007). Sulphur in agriculture. Global overview. Ferliz Focus, (1/2), 12-16.
- Mullan, D., Pietragalla, J. (2012). Leaf relative water content. Physiological breeding II: a field guide to wheat phenotyping CIMMYT, Mexico, p. 25–27.
- Pająk, S., Durak, T. (2018). Plants reaction on the anatomical, physiological and molecular level for environmental global changes. *Polish Journal for Sustainable Development*, 22(1), 83–88. DOI: 10.15584/ pjsd.2018.22.1.11 [In Polish]
- Pruszyński, S. (2009). Ochrona roślin w różnych systemach produkcji a różnorodność biologiczna. Progress in Plant Protection, 49(3), 1091–1101. [In Polish]
- Pudelski, T. (1971). Uprawa ogórków w szklarniach na belach słomy. Ogród, 10, 306–308. [In Polish]
- Scherer, H.W. (2001). Sulphur in crop production invited paper. *European Journal of Agronomy*, 14(2), 81–111. DOI: 10.1016/S1161-0301(00)00082-4
- Soleymani, A., Shahri, M.M., Shahrajabian, M.H., Naranjani, L. (2010). Responses of cultivars of canola to sulphur fertilizer and plant densities under climatic condition of Gorgan region, Iran. *Journal of Food, Agriculture & Environment*, 8(3/4 part 1), 298–304.
- Szatanik-Kloc, A., Sokołowska, Z., Hrebelna, N. (2007). Effect of pH under Cd-stress on surface charge of barley (*Hordeum vulgare L.*). Acta Agrophysica, 10(2), 473–482. [In Polish]
- Tao, L., Li, F., Liu, C., Feng, X., Gu, L., Wang, B., Wen, S., Xu, M. (2019). Mitigation of soil acidification through changes in soil mineralogy due to long-term fertilization in southern China. *Catena*, 174, 227–234. DOI: 10.1016/j.catena.2018.11.023
- Thomas, S.G., Hocking, T.J., Bilsborrow, P.E. (2003). Effect of sulphur fertilization on growth and metabolism of sugar beet grown on soils of differing sulphur status. *Field Crops Research*, 83, 223–235. DOI: 10.1016/S0378-4290(03)00075-3
- Tujak, A. (2006). Prognozowanie zużycia nawozów mineralnych w oparciu o wymagania nawozowe roślin. Nawoży i Nawożenie, 1, 186. [In Polish]

Vaughan, J.G., Geissler, C.A. (2001). Rośliny jadalne. Warszawa: Prószyński i S-ka. [In Polish]
Wójcik, P. (2014). Zrównoważone nawożenie roślin ogrodniczych. Skierniewice: Instytut Ogrodnictwa. [In Polish]

Abstract

The aim of the study was to determine the effect of magnesium sulphate and carbonate on the germination and growth of cucumber seeds (Cucumis sativus L.). For the experiment was used (1) Kottke et al. (1987) medium (pH 5.4) and its modification: (2) Kottke medium with the addition of MgSO₄×7H₂O (pH 4.8), (3) Kottke medium with the addition of MgCO,×3H,O (pH 6.5) and (4) distilled water (control). Characterisation of the germination capacity of cucumber seeds, under the influence of Kottke medium and its modification, were measured by germination indexes. An attempt was also made to assess the effect of mediums on growth on the length of plants, fresh and dry mass and water content. Germination indexes showed that the presence of magnesium carbonates and sulphates slightly inhibited seed germination, compared to the control. Biometric analysis of C. sativus roots showed a stimulating effect of mediums regardless of the time of watering the plants. Compared to the control, the length of hypocotyl was inhibited in the presence of the magnesium and sulphates ions. The highest growth of cucumber stalks in plants watered with mediums supplemented with magnesium salts for all time of experiment was observed. The petiole growth in length was stimulated by all modifications of Kottke medium. Fresh mass values, regardless of the type of medium and the time of its use, were higher in relation to the mass values from the control sample. Only the fresh mass of hypocotyl from plants watered throughout the experiment with magnesium salts was lower compared to the control. For all tested C. sativus organs an increase in the dry mass value was demonstrated. The percentage of water content was the lowest for roots and first leaves compared to the control.

Key words: fertilisation, germination, mass, organs' length

Received: [2019.07.05]

Accepted: [2019.11.23]

Rola soli magnezu w kiełkowaniu i wzroście *Cucumis sativus* L. Streszczenie

Celem pracy było określenie wpływu siarczanu i węglanu magnezu na kiełkowanie oraz wzrost ogórka gruntowego (Cucumis sativus L.). Do doświadczeń użyto (1) pożywki Kottke et al. (1987) (pH 5,4) i jej modyfikacji: (2) pożywka Kottke z dodatkiem MgSO4×7H,O (pH 4,8), (3) pożywka Kottke z dodatkiem MgCO₂×3H₂O (pH 6,5) oraz (4) wodę destylowaną (kontrola). Charakterystykę zdolności kiełkowania nasion ogórka, pod wpływem pożywki Kottke i jej modyfikacji, zmierzono za pomocą wskaźników kiełkowania. Podjęto również próbę oceny wpływu pożywek na wzrost na długość, przyrost mas i zawartość wody. Wskaźniki kiełkowania wykazały, że obecność weglanów i siarczanów magnezu nieznacznie hamowała kiełkowanie nasion, w stosunku do kontroli. Analiza biometryczna korzeni roślin wykazała stymulujący wpływ pożywek niezależnie od czasu podlewania roślin. W porównaniu do kontroli, przyrost na długość hipokotyli był hamowany w obecności zastosowanych jonów magnezu i siarczanów. Największy przyrost łodyg ogórka zaobserwowano u roślin podlewanych pożywkami z dodatkiem soli magnezu przez cały okres eksperymentu. Wzrost na długość ogonków liściowych był stymulowany przez wszystkie modyfikacje pożywek Kottke. Wartości świeżej masy niezależnie od rodzaju pożywki i czasu jej stosowania, były wyższe w stosunku do wartości mas z próby kontrolnej. Jedynie świeża masa hipokotyli roślin podlewanych przez cały okres eksperymentu solami magnezu była mniejsza, w porównaniu z kontrolą. Wzrost wartości suchej masy wykazano dla wszystkich badanych organów roślin. Procentowa zawartość wody była najniższa dla korzeni i pierwszych liści, w porównaniu z kontrolą.

Słowa kluczowe: nawożenie, kiełkowanie, masa, długość organów

Information on the authors

Peiman Zandi https://orcid.org/0000-0003-3520-3994

He was deeply trained in Agronomy (Crop Science) and specialising in Stress physiology, Biotic/abiotic stresses and Agroecology. He is also interested in working in different areas of Plant developmental biology, Agroecology, Plant nutrition, Botany, Plant breeding and genetics.

Katarzyna Możdżeń https://orcid.org/0000-0002-5695-4474

Her scientific interests concentrate on the effects of different environmental factors (light, ozone, heavy metals, allelopathic extracts) on the morphology and physiology plants cultivated, protected and invasive species.

Beata Barabasz-Krasny https://orcid.org/0000-0002-5800-6953

Her main scientific interests include floristics and phytosociology of non-forest plant communities with particular emphasis on the course of succession processes in the areas where agricultural activities were discontinued, transformation of plant cover of thermophilic swards and active protection of non-forest plant communities

Yaosheng Wang https://orcid.org/0000-0002-2657-7057

He is a professor. He is interested in plant ecophysiology at different levels (molecular, tissue, organ, whole plants) under biotic and abiotic stress. The main research aim is to utilise resources efficiently and develop strategies and technologies.